

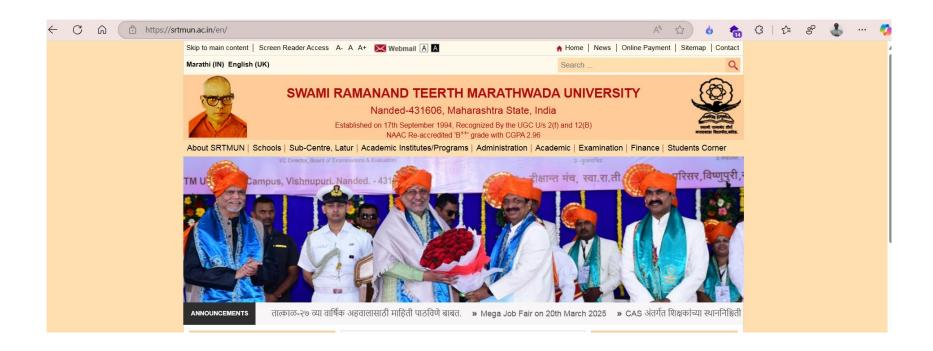
# How to Check PET Result at SRTM University Nanded

A step-by-step guide



# Step 1: Visit the Website

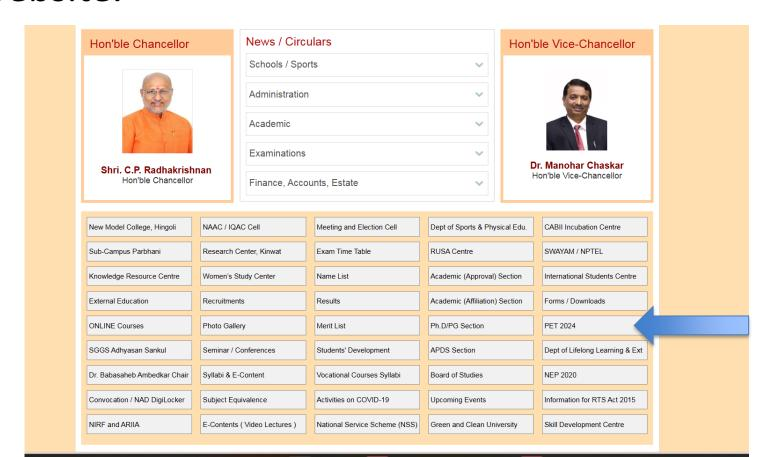
 First, you need to visit the official website of SRTM University Nanded: srtmun.ac.in





# Step 2: Go to PET-2024 Menu

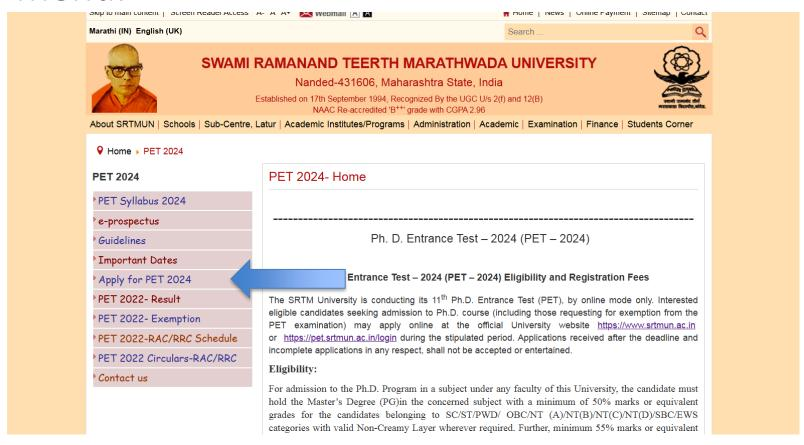
Navigate to the PET-2024 menu on the website.





# **Step 3: Click on PET Link**

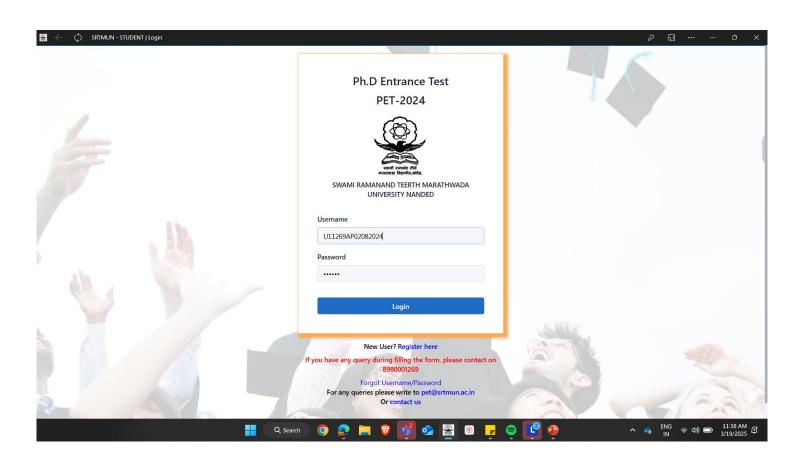
 Click on the PET link available in the PET-2024 menu.





### Step 4: Insert User ID and Password

Enter your user ID and password to log in.





# **Step 5: Click on Result Label**

On the left side, click on the result label to

#### Result Registration For Guidelines Personal Information Std.X Std.XII Specific Graduation Specific Post Graduation Faculty and Subject Exam Location Document Upload

Payment

Result

ubject	Seat No	Marks Obtained	
		Section A Marks Out of 50	Section B Marks Out of 50
puter Science	PIS	23 (Qualified)	31 (Qualified)

# **Step 6: For Queries**

 If you have any queries regarding the result, please email us at pet@srtmun.ac.in